

# **Acquired Brain Injury**

Caroline Hutchings



# **Acquired Brain Injury**

- Traumatic Brain Injury
  - Accidents
    - Cars, bicycle, assault
- Non –traumatic injury
  - Intracranial
    - stroke, subarachnoid, tumours, infection, encephalitis
  - Extracranial
    - Heart attack hypoxia, substance misuse, infections
















### **Traumatic brain injury**

- About one million people go to A&E with a head injury
- About 1 in 10 are admitted
- Around 500,000 people (aged 16 74) living with long term disabilities as a result of traumatic brain injury
- Approximately 85% of traumatic brain injuries are classified as minor, 10% as moderate and 5% as severe
- Men are two to three times more likely to have a traumatic brain injury than women. This increases to five times more likely in the 15-29 age range
- Life expectancy for brain injury survivors is normal, so over time, what may seem like a low volume problem becomes a high volume one



### When is a TBI severe?

Glasgow Coma Scale



Table 1: THE GLASGOW COMA SCALE AND SCORE

15 is normal

Feature	Scale Responses	Score Notation	
8 or less is in coma	Spontaneous To speech To pain None	4 3 2 1	
7	Confused convert Words (inappropriate) Sounds (incomprehensible) None	5 4 3 2 1	
3 is worst possible score	Obey commands Localise pain Flexion – Normal – Abnormal	6 5 4 3 2 1	
TOTAL COMA 'SCORE'		3/15 – 15/15	

### **Severe TBI**

GCS 8 or less at presentation

	% Good recovery	Survive
8	40%	88%
3	7%	27%

- Falling GCS bad sign
- Failing to recover GCS also bad



### Post traumatic amnesia

- Return of continuous memory
- Not easy to assess at the time best retrospectively
- While in PTA, won't retain information
- Induced coma makes it hard to assess



# **Length of Post Traumatic Amnesia**

Severity of brain injury	Duration of PTA
Mild head injury	<1 hour
Moderate head injury	1 – 24 hours
Severe head injury	1 – 28 days
Very severe head injury	>28 days



# Outcome for various PTA

Duration of PTA (weeks)	Severely	% Moderately disabled	% Mildly disabled
<1	0	9	91
1-2	0	18	82
2-4	2	40	58
>4	28	46	26



# **Length of Coma**

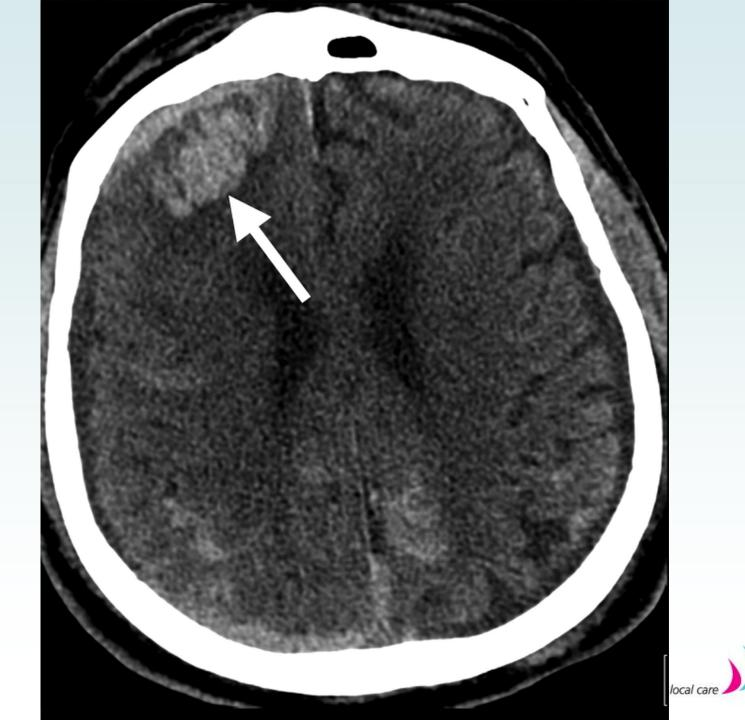
# Hard to measure now many people are electively ventilated

Severity of brain injury	Length of coma
Mild	< 15 minutes
Moderate	15 minutes to 6 hours
Severe	6 hours to 2 days
Very severe	More than 2 days



P fell whilst out drinking
Found semi conscious next day
Large left frontal intracerebral haemorrhage





#### case

P fell whilst out drinking
Found semi conscious next day
Large left frontal intracerebral haemorrhage
Intubated and ventilated to allow control of
intracranial pressure
Woken after 2 days



- Initially mild right hemiparesis
- Very confused, disorientated
- Quite aggressive, keen to leave ward
- Very tired and sleeping a lot
- Rehab at 7 days, stayed for about 2 weeks



- Rehab stay
  - Often belligerent
  - Wants to work can he use my computer? Can he go and buy a dongle? Why can't he leave the ward to go to Tesco?
  - Lots and lots of family
  - Hemiparesis resolves
  - Ready answers for many questions
  - Capacity and DOLS assessments



- Went home with support, cognitive symptoms improved
- Now clear has 3 weeks PTA remembers being discharged from rehab and some of admission, but not the transfer from SGH or any of his admission there.



# P's Head injury severity

- Coma duration not known
- GCS at presentation E2 V3 M5 total 10
  - Moderate head injury
- PTA three weeks
  - Severe head injury



# **Cognitive symptoms**

• What are they?



# **Cognitive symptoms**

- Personality
  - Concentration, planning, disinhibition, lack of control, irritability, turn taking, judgement,
- Memory
  - Anterograde, retrograde, visual, verbal
- Speed of processing
  - Slowed
- Visuospatial and perceptual problems
  - Neglect
- Language skills
- Learning



# **Cognitive symptoms - treating**

- Assess and understand
- Explain and reassure
- Put treatment in place



# **Cognitive symptoms - treating**

- Aggression
  - Assess and understand
    - Triggers? Frustration? Timeframe? Particular people? Severity? Violence? ABC Charts
  - Explain and reassure
    - Family and patient, Staff
  - Put treatment in place
    - Routine, rests, allowing change of scene, cigarettes, minimise stimuli
    - Drugs?



# TBI - Physical sequelae

What are they?



# Muscle weakness and spasticity

Range of severity

**Patterns** 

Posture management



# **Spasticity**

 Spasticity is an abnormal increase in muscle tone. It may be associated with involuntary muscle spasms, sustained muscle contractions and exaggerated deep tendon reflexes that make movement difficult or uncontrollable



# **Spasticity**

- A
  - Day to day management
    - Splints, posture, standing, stretching, sleep







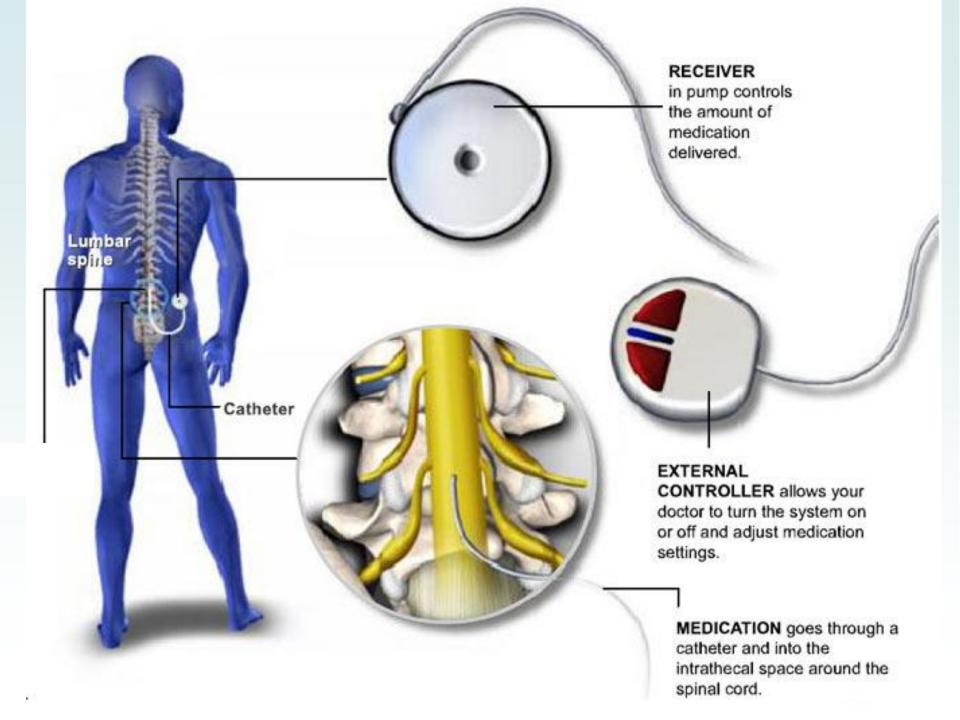




# **Spasticity**

- A
  - Day to day management
    - · Splints, posture, standing, stretching, sleep
- B
  - Drugs
    - Baclofen, Tizanidine, Benzodiazepines
- C
  - Interventional treatments
    - Botulinum, intrathecal baclofen, tendon surgery





# **Swallowing**

- Malnutrition common due to swallow disorders and increased requirements
- Extra calories
- Gastrostomy feeding tube





### Communication

- Loss of communication devastating
- Low tech aids
- High tech aids
- Familiarity
- Carer support



### **Carers**

- Support
- Educate
- Empower
- Listen





# TBI – take home messages

- Severe brain injury devastating event
- Understanding the nature and severity of symptoms key to managing
- Support for carers crucial
- Establishing and maintaining routines
- Don't underestimate the impact of the environment
- Capacity? Deprivation of Liberty?



### **Substance misuse**

- Alcohol
- Drugs



# **Hypoxia**

- Outcome proportional to degree and length of loss of oxygen
- Length of coma a reasonable indicator of severity of function
  - Only 12% those comatose for 6hrs after cardiac arrest make a good recovery
- Variable set of symptoms
  - Cortex, hippocampus, occipital areas, cerebellum
  - Watershed infarcts



### Sub arachnoid

- 10 per 100,000
- Can survive with symptoms similar to ischaemic stroke
- But also can have complex disabilities with cognitive impairment
- Hypoxia secondary to vasospasm can affect outcome
- Hydrocephalus



### **Stroke**

- 240 per 100,000 (100,000)
- 15% fatal
- 5 year survival 80%
- 15-30 % survivors disabled
  - 75% ability to work affected
- Depression common



### **Tumours**

- 20 per 100,000 (12,000)
- Symptoms depend on site and size
- Benign
- Malignant



# **Meningitis**

- 3500 bacterial cases in UK per year
- Hearing loss common
- Behavioural, emotional and psychological affects common (about 1/3 of cases), many of which resolve



### **Encephalitis**

- 7.4 per 100,000 incidence about 2500 cases per year
  - Infections, reactions to infections, auto immune, disease related (eg HIV)
- Brain injury common



# **Summary**

- ABI a big problem, affecting many areas of a patient's life
- Likely to be long term survivors on our case loads
- Cognitive symptoms may be more difficult to ameliorate than physical

